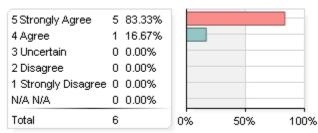
### Summer 2017 - Course Evaluation Report for PSYC226902\_2017U\_CHILD DEVELOPMENT - Karina Hamamouche

### **Response Table**

| Raters         | Students |
|----------------|----------|
| Responded      | 7        |
| Invited        | 10       |
| Response Ratio | 70.0%    |

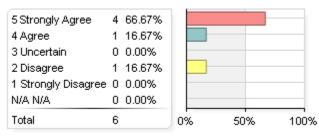
### Course Related Questions for PSYC226902 2017U CHILD DEVELOPMENT-**Distribution of Responses**

### 1. The course was well organized.



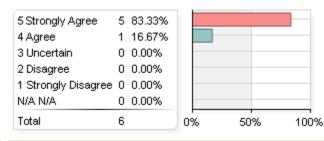
| Statistics         | Value |
|--------------------|-------|
| Mean               | 4.83  |
| Median             | 5.00  |
| Mode               | 5     |
| Standard Deviation | 0.41  |

#### 3. Class attendance was necessary for learning course material.



| Statistics         | Value |
|--------------------|-------|
| Mean               | 4.33  |
| Median             | 5.00  |
| Mode               | 5     |
| Standard Deviation | 1.21  |

### 2. The course generally followed the syllabus.



| Statistics         | Value |
|--------------------|-------|
| Mean               | 4.83  |
| Median             | 5.00  |
| Mode               | 5     |
| Standard Deviation | 0.41  |


### 4. The course was intellectually challenging.

| 5 Strongly Agree    | 3 | 50.00% |    |   |    | -        | -    |
|---------------------|---|--------|----|---|----|----------|------|
| 4 Agree             | 3 | 50.00% |    |   |    | <u> </u> | -    |
| 3 Uncertain         | 0 | 0.00%  |    |   |    |          | _    |
| 2 Disagree          | 0 | 0.00%  |    |   |    |          | _    |
| 1 Strongly Disagree | 0 | 0.00%  |    |   |    |          | _    |
| N/A N/A             | 0 | 0.00%  |    |   |    |          | _    |
| Total               | 6 |        | 09 | % | 50 | )%       | 1009 |

| Statistics         | Value |
|--------------------|-------|
| Mean               | 4.50  |
| Median             | 4.50  |
| Mode               | 5, 4  |
| Standard Deviation | 0.55  |

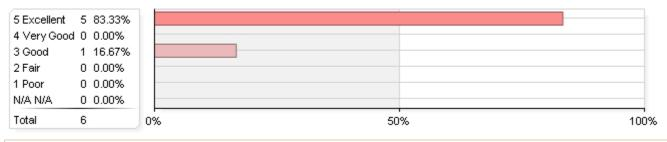
### Course Related Questions for PSYC226902\_2017U\_CHILD DEVELOPMENT- Distribution of Responses (continued)

Compared to similar courses (ie core, major, etc), this course required:



| Statistics         | Value |
|--------------------|-------|
| Mean               | 3.00  |
| Median             | 3.00  |
| Mode               | 3     |
| Standard Deviation | 0.00  |

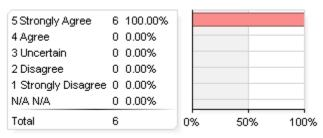
### How would you rate this course overall?



| Statistics         | Value |
|--------------------|-------|
| Mean               | 4.67  |
| Median             | 5.00  |
| Mode               | 5     |
| Standard Deviation | 0.82  |

### Instructor Questions for (Karina Hamamouche)- Distribution of Responses

### 1. The instructor was prepared.

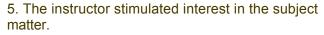


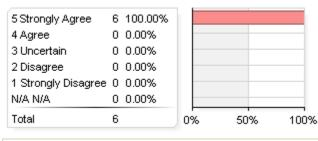
| Statistics         | Value |
|--------------------|-------|
| Mean               | 5.00  |
| Median             | 5.00  |
| Mode               | 5     |
| Standard Deviation | 0.00  |

### 3. The instructor returned assignments/tests conscientiously.

| 6 | 100.00%     |  |   |   |   |   |
|---|-------------|--|---|---|---|---|
| 0 | 0.00%       |  |   |   |   | _   |
| 0 | 0.00%       |  |   |   |   | _   |
| 0 | 0.00%       |  |   |   |   | _   |
| 0 | 0.00%       |  |   |   |   | _   |
| 0 | 0.00%       |  |   |   |   |   |
| 6 |             | 09                                       | %   | 50  | 1%  | 100%  |
|   | 0 0 0 0 0 0 | 0 0.00%<br>0 0.00%<br>0 0.00%<br>0 0.00% | 0 0.00%<br>0 0.00%<br>0 0.00%<br>0 0.00%<br>0 0.00% |

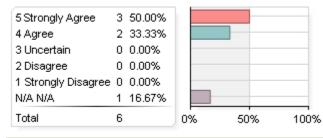
| Statistics         | Value |
|--------------------|-------|
| Mean               | 5.00  |
| Median             | 5.00  |
| Mode               | 5     |
| Standard Deviation | 0.00  |





| Statistics         | Value |
|--------------------|-------|
| Mean               | 5.00  |
| Median             | 5.00  |
| Mode               | 5     |
| Standard Deviation | 0.00  |

2. The instructor was available for help outside of class.



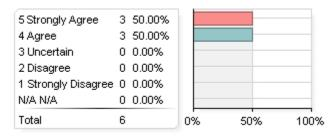
| Statistics         | Value |
|--------------------|-------|
| Mean               | 4.60  |
| Median             | 5.00  |
| Mode               | 5     |
| Standard Deviation | 0.55  |

4. The instructor showed enthusiasm about the subject matter.

| 5 Strongly Agree    | 6 | 100.00% |    |     |     |
|---------------------|---|---------|----|-----|-----|
| 4 Agree             | 0 | 0.00%   |    |     | _   |
| 3 Uncertain         | 0 | 0.00%   |    |     | _   |
| 2 Disagree          | 0 | 0.00%   |    |     | _   |
| 1 Strongly Disagree | 0 | 0.00%   |    |     | _   |
| N/A N/A             | 0 | 0.00%   |    |     | _   |
| Total               | 6 |         | 0% | 50% | 100 |

| Statistics         | Value |
|--------------------|-------|
| Mean               | 5.00  |
| Median             | 5.00  |
| Mode               | 5     |
| Standard Deviation | 0.00  |

6. The instructor's explanations were clear.



| Statistics         | Value |
|--------------------|-------|
| Mean               | 4.50  |
| Median             | 4.50  |
| Mode               | 5, 4  |
| Standard Deviation | 0.55  |

Course Report for PSYC226902\_2017U\_CHILD DEVELOPMENT - Karina Hamamouche

### Instructor Questions for (Karina Hamamouche)- Distribution of Responses (continued)

7. The instructor treated students with respect.

| Total                          | 6                  | 0% | 50% | 100% |
|--------------------------------|--------------------|----|-----|------|
| 1 Strongly Disagree<br>N/A N/A | 0 0.00%<br>0 0.00% |    |     |      |
| 2 Disagree                     | 0 0.00%            |    |     | _    |
| 3 Uncertain                    | 0 0.00%            |    |     | _    |
| 4 Agree                        | 0 0.00%            |    |     | _    |
| 5 Strongly Agree               | 6 100.00%          |    |     |      |

| Statistics         | value |
|--------------------|-------|
| Mean               | 5.00  |
| Median             | 5.00  |
| Mode               | 5     |
| Standard Deviation | 0.00  |

### How would you rate this instructor overall as a teacher?

| Statistics  |            |    |     | Valu |
|-------------|------------|----|-----|------|
| Total       | 6          | 0% | 50% | 1009 |
| N/A N/A     | 0 0.00%    |    |     |      |
| 1 Poor      | 0 0.00%    |    |     |      |
| 2 Fair      | 0 0.00%    |    |     |      |
| 3 Good      | 0 0.00%    |    |     |      |
| 4 Very Goo  | d 1 16.67% |    |     |      |
| 5 Excellent | 5 83.33%   |    |     |      |

| Mean               | 4.83 |
|--------------------|------|
| Median             | 5.00 |
| Mode               | 5    |
| Standard Deviation | 0.41 |

# Course Questions for PSYC226902\_2017U\_CHILD DEVELOPMENT - Benchmarks

| 1. The course was well organized.  | Course Average 4.83<br>Dept Avg (Psychology) 4.54<br>School (Summer School) 4.42<br>Boston College ([Empty Field]) 4.42<br>0.00 1.00 2.00 3.00 4.00 5.00 |
|--|--|
| 2. The course generally followed the syllabus.                                 | Course Average 4.83<br>Dept Avg (Psychology) 4.75<br>School (Summer School) 4.51<br>Boston College ([Empty Field]) 4.52<br>0.00 1.00 2.00 3.00 4.00 5.00 |
| 3. Class attendance was necessary for learning course material.                | Course Average 4.33<br>Dept Avg (Psychology) 4.17<br>School (Summer School) 4.46<br>Boston College ([Empty Field]) 4.41<br>0.00 1.00 2.00 3.00 4.00 5.00 |
| 4. The course was intellectually challenging.                                  | Course Average 4.50<br>Dept Avg (Psychology) 4.46<br>School (Summer School) 4.38<br>Boston College ([Empty Field]) 4.38<br>0.00 1.00 2.00 3.00 4.00 5.00 |
| Compare to similar courses (ie c   | ore, major, etc.), this course required:   |
| Compared to similar courses (ie<br>core, major, etc), this course<br>required: | Course Average 3.00<br>Dept Avg (Psychology) 3.50<br>School (Summer School) 3.64<br>Boston College ([Empty Field]) 3.53<br>0.00 1.00 2.00 3.00 4.00 5.00 |
| How would you rate this course   | overall?   |
| How would you rate this course overall?  | Course Average 4.67<br>Dept Avg (Psychology) 4.04<br>School (Summer School) 3.92   |

### Instructor Questions for (Karina Hamamouche) - Benchmarks

| <ol> <li>The instructor was prepared.</li> <li>The instructor was available for</li> </ol> | Course Average 5.00<br>Dept Avg (Psychology) 4.75<br>School (Summer School) 4.67<br>Boston College ([Empty Field]) 4.66<br>0.00 1.00 2.00 3.00 4.00 5.00 |
|--|--|
| help outside of class.   | Course Average 4.60<br>Dept Avg (Psychology) 4.45<br>School (Summer School) 4.47<br>Boston College ([Empty Field]) 4.54<br>0.00 1.00 2.00 3.00 4.00 5.00 |
| 3. The instructor returned assignments/tests conscientiously.                              | Course Average 5.00<br>Dept Avg (Psychology) 4.86<br>School (Summer School) 4.61<br>Boston College ([Empty Field]) 4.59<br>0.00 1.00 2.00 3.00 4.00 5.00 |
| 4. The instructor showed enthusiasm about the subject matter.                              | Course Average 5.00<br>Dept Avg (Psychology) 4.71<br>School (Summer School) 4.73<br>Boston College ([Empty Field]) 4.74<br>0.00 1.00 2.00 3.00 4.00 5.00 |
| 5. The instructor stimulated interest in the subject matter.                               | Course Average 5.00<br>Dept Avg (Psychology) 4.54<br>School (Summer School) 4.53<br>Boston College ([Empty Field]) 4.53<br>0.00 1.00 2.00 3.00 4.00 5.00 |
| 6. The instructor's explanations were clear.   | Course Average 4.50<br>Dept Avg (Psychology) 4.50<br>School (Summer School) 4.47<br>Boston College ([Empty Field]) 4.43<br>0.00 1.00 2.00 3.00 4.00 5.00 |
| 7. The instructor treated students with respect.   | Course Average 5.00<br>Dept Avg (Psychology) 4.71<br>School (Summer School) 4.73<br>Boston College ([Empty Field]) 4.74<br>0.00 1.00 2.00 3.00 4.00 5.00 |

# Instructor Questions for (Karina Hamamouche) - Benchmarks (continued)

### How would you rate this instructor overall as a teacher?

| How would you rate this instructor overall as a teacher? | Course Average 4.83<br>Dept Avg (Psychology) 4.33<br>School (Summer School) 4.34 |
|--|--|
|  | Boston College ([Empty Field]) 4.35<br>0.00 1.00 2.00 3.00 4.00 5.00             |

### Comments for PSYC226902\_2017U\_CHILD DEVELOPMENT - Karina Hamamouche

### What are the strengths of this course?

#### Comments

The power points

Use of different media and activities help to keep people engaged because 3 hours at night is a very long time.

extremely well organized, slide shows were excellent, but she also had additional information and didn't just read off the slides, videos selected were super relevant/very interesting

Well organized, very interesting material, great textbook and slides, professor was amazing.

I really liked how enthusiastic Karina was when lecturing. It made the class engaging and more interesting. It was also noticeable that she wants her students to succeed.

### How could the instructor improve the course?

#### Comments

#### None

It might be helpful to send out the slides before class? I know I like to follow along and it is helpful to be able to refer back to something if I needed to.

I would recommend making the class more interactive instead of just being lectures so that students are more involved.

I would just slow down a bit when explaining studies, sometimes you move so quickly through them that it is hard to retain the information or make sense of it

She did a great job.

N/A

### Would you recommend this course to other students, majors, etc.? Why or why not?

| Comments | С | o | m | me | en | ts |
|----------|---|---|---|----|----|----|
|----------|---|---|---|----|----|----|

Yes I would highly recommend, it was a very interesting course

Yes, it is a good class to take and the professor is awesome.

Yes, the class was very informative and covered a lot of information.

Yes! very interesting, does a nice job of reviewing many topics of psych but in relation to children

Yes, it was one of my favorite classes and professor.

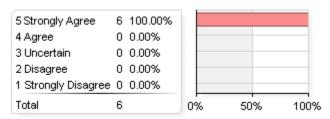
Yes!

### **Additional Comments:**

| Comments     |  |  |
|--------------|--|--|
| Not Answered |  |  |

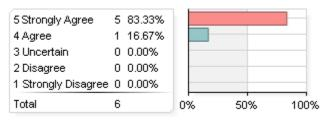
### Responses to Customized Questions for PSYC226902\_2017U\_CHILD DEVELOPMENT - Karina Hamamouche

Enter your 1st agreement scale question.



| Statistics                    | Value |
|-------------------------------|-------|
| Response Count                | 6     |
| Mean                          | 5.00  |
| Median                        | 5.00  |
| Mode                          | 5     |
| Standard Deviation            | 0.00  |
| Population Standard Deviation | 0.00  |
| Standard Error (base on SD)   | 0.00  |
| Standard Error (base on PSD)  | 0.00  |

Enter your 3rd agreement scale question.



| Statistics                    | Value |
|-------------------------------|-------|
| Response Count                | 6     |
| Mean                          | 4.83  |
| Median                        | 5.00  |
| Mode                          | 5     |
| Standard Deviation            | 0.41  |
| Population Standard Deviation | 0.37  |
| Standard Error (base on SD)   | 0.17  |
| Standard Error (base on PSD)  | 0.15  |

### Enter your 4th agreement scale question.

| 5 Strongly Agree    | 5   | 83.33% |    |     |      |
|---------------------|-----|--------|----|-----|------|
| 4 Agree             | 1   | 16.67% |    |     |      |
| 3 Uncertain         | 0   | 0.00%  |    |     | _    |
| 2 Disagree          | 0   | 0.00%  |    |     | _    |
| 1 Strongly Disagree | e O | 0.00%  |    |     |      |
| Total               | 6   |        | 0% | 50% | 100% |

| Statistics                    | Value |
|-------------------------------|-------|
| Response Count                | 6     |
| Mean                          | 4.83  |
| Median                        | 5.00  |
| Mode                          | 5     |
| Standard Deviation            | 0.41  |
| Population Standard Deviation | 0.37  |
| Standard Error (base on SD)   | 0.17  |
| Standard Error (base on PSD)  | 0.15  |