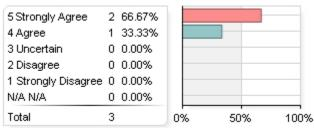
Summer 2018 - Course Evaluation Report for PSYC226902_2018U_CHILD DEVELOPMENT - Karina Hamamouche

Response Table

Raters	Students
Responded	3
Invited	8
Response Ratio	37.50%

Course Related Questions for PSYC226902_2018U_CHILD DEVELOPMENT-**Distribution of Responses**

1. The course was well organized.



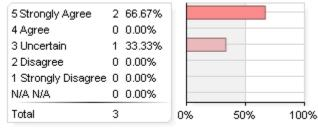
Statistics	Value
Mean	4.67
Median	5.00
Mode	5
Standard Deviation	0.58

3. Class attendance was necessary for learning course material.

5 Strongly Agree	2	66.67%					
4 Agree	1	33.33%					_
3 Uncertain	0	0.00%					
2 Disagree	0	0.00%					_
1 Strongly Disagree	0	0.00%					
N/A N/A	0	0.00%					
Total	3		0	%	50	%	100%

Statistics	Value
Mean	4.67
Median	5.00
Mode	5
Standard Deviation	0.58

2. The course generally followed the syllabus.



Statistics	Value
Mean	4.33
Median	5.00
Mode	5
Standard Deviation	1.15

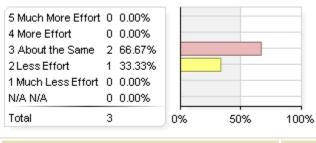
4. The course was intellectually challenging.

5 Strongly Agree	1	33.33%				
4 Agree	1	33.33%				-
3 Uncertain	0	0.00%				-
2 Disagree	1	33.33%				-
1 Strongly Disagree	0	0.00%				-
N/A N/A	0	0.00%				
Total	3		0	%	50%	100%

Statistics	Value
Mean	3.67
Median	4.00
Mode	5, 4, 2
Standard Deviation	1.53

Course Related Questions for PSYC226902_2018U_CHILD DEVELOPMENT- Distribution of Responses (continued)

Compared to similar courses (ie core, major, etc), this course required:



Statistics	Value
Mean	2.67
Median	3.00
Mode	3
Standard Deviation	0.58

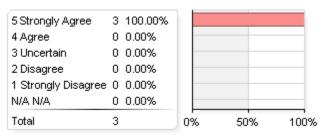
How would you rate this course overall?

5 Excellent 4 Very Good 3 Good	0 0.00% 3 100.00% 0 0.00%				
2 Fair	0 0.00%				
1 Poor	0 0.00%				-
N/A N/A	0 0.00%				
Total	3	0%	50	,)% 1(009

Statistics	Value
Mean	4.00
Median	4.00
Mode	4
Standard Deviation	0.00

Instructor Questions for (Karina Hamamouche)- Distribution of Responses

1. The instructor was prepared.

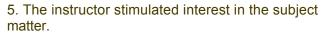


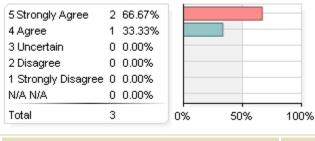
Statistics	Value
Mean	5.00
Median	5.00
Mode	5
Standard Deviation	0.00

3. The instructor returned assignments/tests conscientiously.

5 Strongly Agree	3	100.00%					
4 Agree	0	0.00%					_
3 Uncertain	0	0.00%					_
2 Disagree	0	0.00%					_
1 Strongly Disagree	0	0.00%					_
N/A N/A	0	0.00%					_
Total	3		09	6	50	%	100%

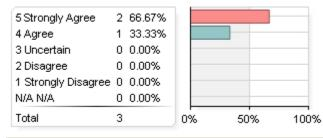
Statistics	Value
Mean	5.00
Median	5.00
Mode	5
Standard Deviation	0.00





Statistics	Value
Mean	4.67
Median	5.00
Mode	5
Standard Deviation	0.58

2. The instructor was available for help outside of class.



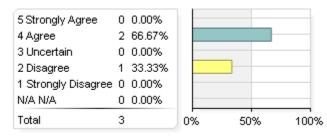
Statistics	Value
Mean	4.67
Median	5.00
Mode	5
Standard Deviation	0.58

4. The instructor showed enthusiasm about the subject matter.

5 Strongly Agree	3	100.00%				
4 Agree	0	0.00%				-
3 Uncertain	0	0.00%				-
2 Disagree	0	0.00%				-
1 Strongly Disagree	0	0.00%				-
N/A N/A	0	0.00%				_
Total	3		0%	509	%	100

Statistics	Value
Mean	5.00
Median	5.00
Mode	5
Standard Deviation	0.00

6. The instructor's explanations were clear.



Statistics	Value
Mean	3.33
Median	4.00
Mode	4
Standard Deviation	1.15

Instructor Questions for (Karina Hamamouche)- Distribution of Responses (continued)

7. The instructor treated students with respect.

Total	5		0%	50%	100%
Total	3		0%	50%	100%
N/A N/A	0	0.00%			_
1 Strongly Disagree	0	0.00%			_
2 Disagree	0	0.00%			_
3 Uncertain	0	0.00%			_
4 Agree	0	0.00%			_
5 Strongly Agree	3	100.00%			

Statistics	Value
Mean	5.00
Median	5.00
Mode	5
Standard Deviation	0.00

How would you rate this instructor overall as a teacher?

Total	3	0%	50%	100%
N/A N/A	0 0.00%			
1 Poor	0 0.00%			
2 Fair	0 0.00%			
3 Good	0 0.00%			
4 Very Goo	d 2 66.67%			
5 Excellent	1 33.33%			

Statistics	Value
Mean	4.33
Median	4.00
Mode	4
Standard Deviation	0.58

Course Questions for PSYC226902_2018U_CHILD DEVELOPMENT - Benchmarks

1. The course was well organized.	Course Average	4.67-					
	Dept Avg (Summer School)	4.55-					
	School (Summer School)	4.54					
	Boston College	4.49					
		0.00	1.00	2.00	3.00	4.00	5.00
2. The course generally followed	Course Average	4.33-					
the syllabus.	Dept Avg (Summer School)	4.65					
	School (Summer School)	4.63-					ī —
	Boston College	4.57					
		0.00	1.00	2.00	3.00	4.00	5.00
3. Class attendance was necessary	Course Average	4.67					
for learning course material.	Dept Avg (Summer School)						ī —
	School (Summer School)	4.56-					j
	Boston College	4.46					
		0.00	1.00	2.00	3.00	4.00	5.00
4. The course was intellectually	Course Average	3.67-			-		
challenging.	Dept Avg (Summer School)					_	
	School (Summer School)						i
	Boston College	4.40-					
		0.00	1.00	2.00	3.00	4.00	5.00
Compare to similar courses (ie c	core, major, etc.), thi	is cou	rse re	quir	ed:		
Compare to similar courses (ie o Compared to similar courses (ie	core, major, etc.), thi Course Average	_	rse re	quir	ed:		
Compared to similar courses (ie core, major, etc), this course		2.67-	rse re	equir	ed:		
Compared to similar courses (ie	Course Average	2.67- 3.69-	rse re	equir	ed:		
Compared to similar courses (ie core, major, etc), this course	Course Average Dept Avg (Summer School)	2.67- 3.69- 3.73-	rse re	equir	ed:		
Compared to similar courses (ie core, major, etc), this course	Course Average Dept Avg (Summer School) School (Summer School)	2.67- 3.69- 3.73-	rse re 1.00	2.00	ed:	4.00	5.00
Compared to similar courses (ie core, major, etc), this course	Course Average Dept Avg (Summer School) School (Summer School) Boston College	2.67 3.69 3.73 3.48				4.00	5.00
Compared to similar courses (ie core, major, etc), this course required: How would you rate this course How would you rate this course	Course Average Dept Avg (Summer School) School (Summer School) Boston College	2.67 - 3.69 - 3.73 - 3.48 - 0.00				4.00	5.00
Compared to similar courses (ie core, major, etc), this course required: How would you rate this course	Course Average Dept Avg (Summer School) School (Summer School) Boston College	2.67 3.69 3.73 3.48 0.00				4.00	5.00
Compared to similar courses (ie core, major, etc), this course required: How would you rate this course How would you rate this course	Course Average Dept Avg (Summer School) School (Summer School) Boston College overall? Course Average	2.67 - 3.69 - 3.73 - 3.48 - 0.00 4.00 -				4.00	5.00
Compared to similar courses (ie core, major, etc), this course required: How would you rate this course How would you rate this course	Course Average Dept Avg (Summer School) School (Summer School) Boston College overall? Course Average Dept Avg (Summer School)	2.67 - 3.69 - 3.73 - 3.48 - 0.00 4.00 - 4.07 - 4.02 -				4.00	5.00

Instructor Questions for (Karina Hamamouche) - Benchmarks

1. The instructor was prepared.	
	Course Average 5.00
	Dept Avg (Summer School) 4.68-
	School (Summer School) 4.68
	Boston College 4.67
	0.00 1.00 2.00 3.00 4.00 5.00
2. The instructor was available for	Course Average 4.67
help outside of class.	Dept Avg (Summer School) 4.45-
	School (Summer School) 4.53
	Boston College 4.54
	0.00 1.00 2.00 3.00 4.00 5.00
3. The instructor returned assignments/tests conscientiously.	Course Average 5.00-
สออาฐาที่กิดการการจาก เป็นเริ่ม เป็นเริ่ม เป็นเริ่ม เป็นเริ่ม เป็นเริ่ม เป็นเริ่ม เป็นเริ่ม เป็นเริ่ม เป็นเริ่ม	Dept Avg (Summer School) 4.56
	School (Summer School) 4.60
	Boston College 4.55
	0.00 1.00 2.00 3.00 4.00 5.00
4. The instructor showed	Course Average 5.00
enthusiasm about the subject	
matter.	Dept Avg (Summer School) 4.76- School (Summer School) 4.72-
	Boston College 4.76
	0.00 1.00 2.00 3.00 4.00 5.00
5. The instructor stimulated interest	Course Average 4.67-
in the subject matter.	Dept Avg (Summer School) 4.55-
	School (Summer School) 4.52
	Boston College 4.56-
	0.00 1.00 2.00 3.00 4.00 5.00
6. The instructor's explanations	Course Average 3.33
were clear.	Dept Avg (Summer School) 4.44-
	School (Summer School) 4.44
	Boston College 4.44
	0.00 1.00 2.00 3.00 4.00 5.00
7. The instructor treated students	Course Average 5.00
with respect.	Dept Avg (Summer School) 4.72-
	School (Summer School) 4.72
	Boston College 4.74
	0.00 1.00 2.00 3.00 4.00 5.00
	0.00 1.00 2.00 0.00 4.00 0.00

Instructor Questions for (Karina Hamamouche) - Benchmarks (continued)

How would you rate this instructor overall as a teacher?

How would you rate this instructor overall as a teacher?	Course Average 4.33-
	School (Summer School) 4.37
	0.00 1.00 2.00 3.00 4.00 5.00

Comments for PSYC226902_2018U_CHILD DEVELOPMENT - Karina Hamamouche

What are the strengths of this course?

Comments

Karina shows lots of clips of studies we learn about in class. She always has the clips open and ready to go on her computer to facilitate a seamless transition between lecture and demonstration.

It's nice that the clips aren't too long, so it doesn't throw off the pace of the class.

I'm glad that Karina did not have us do partner work, in class or out of class, and that peer review was optional on the research paper.

The material is covered in an engaging way and the use of weekly online quizzes in place of term examinations is a smart way of adjusting the course to be more conducive with the summer sessions.

The subject is really interesting overall. The instructor also did a great job of incorporating a lot of studies and evidence into her lectures. A lot of the psych courses I took just threw a lot of information at me and expected me to take it at face value. Here, every idea was supported and many perspectives were discussed or at least mentioned.

How could the instructor improve the course?

Comments

One more reading in the first couple weeks, or some assignment that is engaging but doesn't take long. I felt it started off pretty easy!

I would have liked to be able to see the slides prior to class rather than have released after the end of class. Also, 6pm on a Sunday is not a great time to have all materials for the week due by...generally, Sundays are used for catching up on homework by many college students, so if you gave us the entire day instead of just until 6pm (say, make everything due at midnight instead?) that would be great.

Maybe slow the pace down a bit. I know it's only a 6 week course, but I found myself falling behind a bit in lectures.

Would you recommend this course to other students, majors, etc.? Why or why not?

Comments

Yes, Karina helps your scientific writing skills with her feedback and multi-step approach.

It was a very interesting psychology course and was not too burdening to take away from my ability to have a full time job on top of the course, so I would recommend it to anyone in search of a good summer course to take at BC.

Yes, I really enjoyed it. It's a great course for people interested in the subject even if they aren't psych majors.

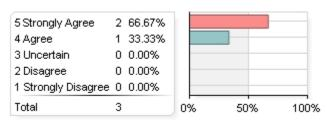
Additional Comments:

Comments

Not Answered

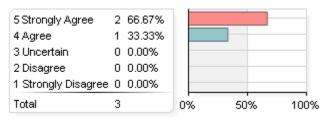
Responses to Customized Questions for PSYC226902_2018U_CHILD DEVELOPMENT - Karina Hamamouche

Enter your 1st agreement scale question.



Statistics	Value
Response Count	3
Mean	4.67
Median	5.00
Mode	5
Standard Deviation	
Population Standard Deviation	
Standard Error (base on SD)	
Standard Error (base on PSD)	0.27

Enter your 2nd agreement scale question.



Statistics	Value	
Response Count	3	
Mean	4.67	
Median	5.00	
Mode	5	
Standard Deviation		
Population Standard Deviation		
Standard Error (base on SD)		
Standard Error (base on PSD)	0.27	

Enter your 3rd agreement scale question.

5 Strongly Agree	2	66.67%				
4 Agree	1	33.33%				
3 Uncertain	0	0.00%			-	
2 Disagree	0	0.00%	_		-	
1 Strongly Disagree	0 0	0.00%				
Total	3		0%	50	%	100%

Statistics	Value
Response Count	3
Mean	4.67
Median	5.00
Mode	5
Standard Deviation	
Population Standard Deviation	
Standard Error (base on SD)	
Standard Error (base on PSD)	0.27

Enter your 1st open ended question.

Comments

Toddlers do NOT need incentives to behave altruistically; incentives might actually decrease such behavior!

THE FACT THAT CHILDREN ARE SO MUCH MORE AWARE OF THE WORLD THAN MOST THINK THEY ARE, AND THIS WAS VALUABLE BECAUSE IT IS APPLICABLE TO MY INTERACTIONS WITH YOUNG PEOPLE FROM HERE ON OUT.

Learning how to read scientific articles effectively. We had a lot of practice and feedback on this, and it's an extremely important skill, which hasn't been emphasized in any of my other courses.